

## 1.5SMC11A thru 1.5SMC250CA

**GOOD-ARK Electronics** 

## 1500W, 11 - 250V Transient Voltage Suppressors

#### **Features**

- Very fast response time
- Glass passivated junction
- Moisture sensitivity: level 1, per J-STD-020
- Available in unidirectional and bidirectional
- Plastic package has underwriters Laboratory Flammability Classification 94V-0
- Halogen-free according to IEC 61249-2-21 definition
- $\bullet$  1500 W peak pulse power capability with a 10/1000  $\mu s$  waveform



## **Applications**

- SMPS
- Adapters
- Monitor

Absolute Maximum Ratings (TA=25°C unless otherwise noted)						
Parameter	Symbol	Ratings	Unit			
Peak power dissipation with a 10/1000us waveform	Pppm	1500	W			
Peak pulse current with a 10/1000us waveform	IPPM	See Next Table	А			
Power dissipation, on infinite heat sink at $T_L=75^{\circ}C$	PD	5	W			
Peak forward surge current, 8.3ms single half-sine wave	I <sub>FSM</sub>	200	А			
Typical Thermal Resistance, Junction to Ambient	$R_{\theta JA}$	65	°C/W			
Typical Thermal Resistance, Junction to Case	Rejc	10	°C/W			
Typical Thermal Resistance, Junction to Lead	$R_{ ext{ heta}JL}$	15	°C/W			
Operating junction and storage temperature range	Tj, Tstg	-55 to +150	°C			

Note:

1. The thermal resistance from junction to ambient, case or lead, mounted on P.C.B with 8×8mm copper pads



# 1.5SMC11A thru 1.5SMC250CA GOOD-ARK Electronics

Electrical	Electrical Characteristics (TA = 25 °C unless otherwise noted)									
Part Number F (Uni)		Marking		Ducalist			01	Maximum	Maximum	Maximum
	Part Number (Bi)	UNI	BI	Breakdown Voltage VBR (Volts) Min Max		Current Vol	Stand off Voltage Vwm (Volts)	reverse leakage at VWM l⊳ (µA)	Peak Pulse Current I <sub>ppM</sub> (A)	Clamping Voltage at IPPM Vc(Volts)
1.5SMC11A	1.5SMC11CA	11A	11C	10.5	11.6	1.0	9.40	5.0	96.2	15.6
1.5SMC12A	1.5SMC12CA	12A	12C	11.4	12.6	1.0	10.2	5.0	89.8	16.7
1.5SMC13A	1.5SMC13CA	13A	13C	12.4	13.7	1.0	11.1	5.0	82.4	18.2
1.5SMC15A	1.5SMC15CA	15A	15C	14.3	15.8	1.0	12.8	1.0	70.8	21.2
1.5SMC16A	1.5SMC16CA	16A	16C	15.2	16.8	1.0	13.6	1.0	66.7	22.5
1.5SMC18A	1.5SMC18CA	18A	18C	17.1	18.9	1.0	15.3	1.0	59.5	25.2
1.5SMC20A	1.5SMC20CA	20A	20C	19.0	21.0	1.0	17.1	1.0	54.2	27.7
1.5SMC22A	1.5SMC22CA	22A	22C	20.9	23.1	1.0	18.8	1.0	49.0	30.6
1.5SMC24A	1.5SMC24CA	24A	24C	22.8	25.2	1.0	20.5	1.0	45.2	33.2
1.5SMC27A	1.5SMC27CA	27A	27C	25.7	28.4	1.0	23.1	1.0	40.0	37.5
1.5SMC30A	1.5SMC30CA	30A	30C	28.5	31.5	1.0	25.6	1.0	36.2	41.4
1.5SMC33A	1.5SMC33CA	33A	33C	31.4	34.7	1.0	28.2	1.0	32.8	45.7
1.5SMC36A	1.5SMC36CA	36A	36C	34.2	37.8	1.0	30.8	1.0	30.1	49.9
1.5SMC39A	1.5SMC39CA	39A	39C	37.1	41.0	1.0	33.3	1.0	27.8	53.9
1.5SMC43A	1.5SMC43CA	43A	43C	40.9	45.2	1.0	36.8	1.0	25.3	59.3
1.5SMC47A	1.5SMC47CA	47A	47C	44.7	49.4	1.0	40.2	1.0	23.1	64.8
1.5SMC51A	1.5SMC51CA	51A	51C	48.5	53.6	1.0	43.6	1.0	21.4	70.1
1.5SMC56A	1.5SMC56CA	56A	56C	53.2	58.8	1.0	47.8	1.0	19.5	77.0
1.5SMC62A	1.5SMC62CA	62A	62C	58.9	65.1	1.0	53.0	1.0	17.6	85.0
1.5SMC68A	1.5SMC68CA	68A	68C	64.6	71.4	1.0	58.1	1.0	16.3	92.0
1.5SMC75A	1.5SMC75CA	75A	75C	71.3	78.8	1.0	64.1	1.0	14.6	103
1.5SMC82A	1.5SMC82CA	82A	82C	77.9	86.1	1.0	70.1	1.0	13.3	113
1.5SMC91A	1.5SMC91CA	91A	91C	86.5	95.5	1.0	77.8	1.0	12.0	125
1.5SMC100A	1.5SMC100CA	100A	100C	95	105	1.0	85.5	1.0	10.9	137
1.5SMC110A	1.5SMC110CA	110A	110C	105	116	1.0	94.0	1.0	9.9	152
1.5SMC120A	1.5SMC120CA	120A	120C	114	126	1.0	102	1.0	9.1	165
1.5SMC130A	1.5SMC130CA	130A	130C	124	137	1.0	111	1.0	8.4	179
1.5SMC150A	1.5SMC150CA	150A	150C	143	158	1.0	128	1.0	7.2	207
1.5SMC160A	1.5SMC160CA	160A	160C	152	168	1.0	136	1.0	6.8	219
1.5SMC170A	1.5SMC170CA	170A	170C	162	179	1.0	145	1.0	6.4	234
1.5SMC180A	1.5SMC180CA	180A	180C	171	189	1.0	154	1.0	6.1	246
1.5SMC200A	1.5SMC200CA	200A	200C	190	210	1.0	171	1.0	5.5	274
1.5SMC220A	1.5SMC220CA	220A	220C	209	231	1.0	185	1.0	4.6	328
1.5SMC250A	1.5SMC250CA	250A	250C	237	263	1.0	214	1.0	4.4	344



# 1.5SMC11A thru 1.5SMC250CA GOOD-ARK Electronics

### **Ratings and Characteristics Curves**

(TA = 25°C unless otherwise noted)

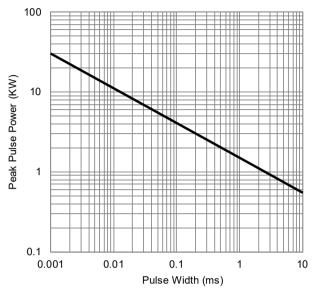


Fig.1 –Peak Pulse Power Derating Curve

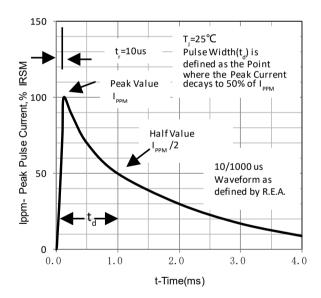


Fig.3 – Typical Forward Voltage Characteristics

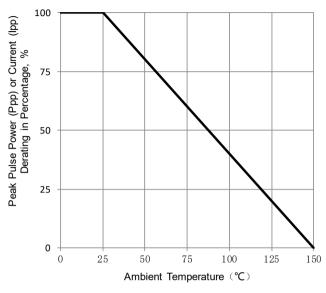


Fig.2 – Maximum Non-Repetitive Surge Current

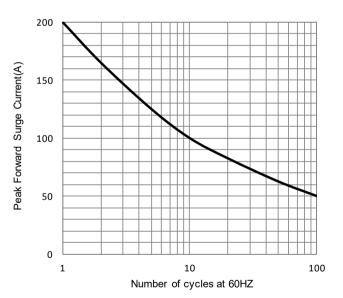


Fig.4 – Typical Reverse Current Characteristics



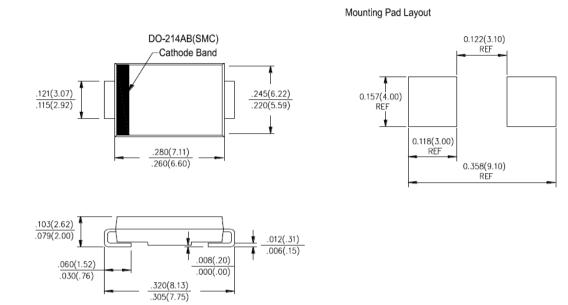
## 1.5SMC11A thru 1.5SMC250CA

GOOD-ARK Electronics

#### Package Outline Dimensions

in inches (millimeters)

## SMC (DO-214AB)



## **Revision History**

Document Version	Date of release	Description of changes
Rev.A	2021.06.15	Released Datasheet
Rev.B	2023.10.23	Modify document format
Rev.C	2023.12.18	Update product range



## 1.5SMC11A thru 1.5SMC250CA

**GOOD-ARK Electronics** 

### **Disclaimers**

These materials are intended as a reference to assist our customers in the selection of the Suzhou Good-Ark product best suited to the customer's application; they do not convey any license under any intellectual property rights, or any other rights, belonging to Suzhou Good-Ark Electronics Co., Ltd.or a third party.

Suzhou Good-Ark Electronics Co., Ltd. assumes no responsibility for any damage, or infringement of any thirdparty's rights, originating in the use of any product data, diagrams, charts, programs, algorithms, or circuit application examples contained in these materials.

All information contained in these materials, including product data, diagrams, charts, programs and algorithms represents information on products at the time of publication of these materials, and are subject to change by Suzhou Good-Ark Electronics Co., Ltd. without notice due to product improvements or other reasons. It is therefore recommended that customers contact Suzhou Good-Ark Electronics Co., Ltd. or an authorized Suzhou Good-Ark Electronics Co., Ltd. for the latest product information before purchasing a product listed herein. The information described here may contain technical inaccuracies or typographical errors. Suzhou Good-Ark Electronics Co., Ltd. assumes no responsibility for any damage, liability, or other loss rising from these inaccuracies or errors. Please also pay attention to information published by Suzhou Good-Ark Electronics Co., Ltd. by various means, including our website home page. (http://www.goodark.com)

When using any or all of the information contained in these materials, including product data, diagrams, charts, programs, and algorithms, Please be sure to evaluate all information as a total system before making a final decision on the applicability of the information and products. Suzhou Good-Ark Electronics Co., Ltd. assumes no responsibility for any damage, liability or other loss resulting from the information contained herein.

The prior written approval of Suzhou Good-Ark Electronics Co., Ltd. is necessary to reprint or reproduce in whole or in part these materials.

Please contact Suzhou Good-Ark Electronics Co., Ltd. or an authorized distributor for further details on these materials or the products contained herein.